





2019

BIGYAO ZHEJIANG XINCHANG BIGYAO POWER TOOL CO., LTD

Tel: 86-575-89385666-8801 Fax: 86-575-86938000 Postcode: 312500



新江新昌别克跃电动工具有限公司 BIGYAO ZHEJIANG XINCHANG BIGYAO POWER TOOL CO., LTD





Adhering to the philosophy of market orientation, technology reliance and



ZHEJIANG XINCHANG BIGYAO PRESSURE WASHER ACCESSORY PRODUCTION DIVISION





Mainly produce the spray gun, used for high pressure washer, monthly capacity is 100k pcs.

Specializing in producing the high pressure hose, used for high pressure washer, monthly capacity is 100k pcs.





Aluminium Die Casting Division

Have totally 3 die-casting machines for aluminium injection.

Each machine can produce 2000pcs per day. All aluminium parts are made by ourselves.



Pump&Motor Production Division

Have 32pcs of machines in machining center. Processing the pump cover, the gun's valve body and other high pressure washer spare parts .



Plastic Injection Division

Have totally 23 machines for plastic injection. All the plastic part of high pressure washer are made by ourself.













Quick connect function for easy assembling; Double-sealing aluminium pump; Total stop system; Built-in thermal protector; Accessory storage. Low noise

Standard Accessories:

Spray gun with normal nozzle, 3m/5m high pressure hose, 5m power cable with plug, water in-let connector, detergent bottle, nozzle cleaning pin with the instruction manual.



Optional Accessories:

Fix brush, angle nozzle, turbo nozzle, patio cleaner, extension pressure hose, water-inlet hose, tap connector, quick connector, pipe cleaning hose, sand-blaster hose, transparent water-inlet filter.





| Model | BCSV-50 | BCSV-70 |
|------------------------|------------|-----------------|
| Volt/Freq.(V/Hz) | 100~127V,2 | 20-240V~50/60Hz |
| Motor Type | Carbon | brush motor |
| Power (W) | 1000w | 1500w |
| Working Pressure (bar) | 50bar | 70bar |
| Max.Pressure (bar) | 75bar | 105bar |
| Flow(L/min) | 4.5L/min | 5L/min |



Feature:

Quick connect function for easy assembling; Double-sealing aluminium pump; Total stop system; Built-in thermal protector; Accessory storage; Low noise

Standard Accessories:

Spray gun with normal nozzle, 5m high pressure hose, 5m power cable with plug, water in-let connector, detergent bottle, nozzle cleaning pin with the instruction manual.



Optional Accessories:

Fix brush, angle nozzle, turbo nozzle, patio cleaner, extension pressure hose, water-inlet hose, tap connector, quick connector, pipe cleaning hose, sand-blaster hose, transparent water-inlet filter.

| Model | BCTV-70 | BCTV-70 BCTV-90 BCTV-110 | |
|------------------------|---------|---------------------------|--------|
| Volt/Freq.(V/Hz) | | 100~127V,220-240V~50/60Hz | |
| Motor Type | | Carbon brush motor | |
| Power (W) | 1200w | 1200w 1800w 2100w | |
| Working Pressure (bar) | 70bar | 90bar | 110bar |
| Max.Pressure (bar) | 105bar | 105bar 135bar 165bar | |
| Flow(L/min) | 5L/min | 5.7L/min | 6L/min |





R

Η

Т

Ν





40V lithium battery Water sucction Convenient use in any place Water tank 27L

Standard Accessories:

Spray gun with normal nozzle, 5m high pressure hose, water in-let connector, detergent bottle, nozzle cleaning pin with the instruction manual. 40V battery with quick charger



Optional Accessories:

Fix brush, angle nozzle, turbo nozzle, patio cleaner, extension pressure hose, water-inlet hose, tap connector, quick connector, pipe cleaning hose, sand-blaster hose, transparent water-inlet filter.



| Model | BY-PW02-B2Z-060 | |
|-----------------------|------------------|------------------|
| Volts | 36V(40V) | 36V(40V) |
| Motor Type | Brushless Motor | Brushless Motor |
| Battery Type | Samsung 4.0Ah | Samsung 2.5Ah |
| Working Pressure(bar) | 35bar/60bar | 35bar/60bar |
| Max.Pressure(bar) | 80bar | 80bar |
| Flow(L/min) | 2.3/3.0(L/min) | 2.3/3.0(L/min) |
| Dimension(cm) | 54.5×38.3×48.5cm | 54.5×38.3×48.5cm |
| Running Time | 35mins/16mins | 18mins/8mins |
| Charging Time | 2.5h | 1.2h |
| QTY(20'/40'/40HQ) | 260/560/600 | 260/560/600 |



Feature:

40V lithium battery Water sucction Convenient use in any place Water tank 20L

Standard Accessories:

Spray gun with normal nozzle, 3m high pressure hose, water in-let connector, detergent bottle, nozzle cleaning pin with the instruction manual. 40V battery with quick charger



Optional Accessories:

Fix brush, angle nozzle, turbo nozzle, patio cleaner, extension pressure hose, water-inlet hose, tap connector, quick connector, pipe cleaning hose, sand-blaster hose, transparent water-inlet filter.

| Model | BY-PW70-B2Z-040 | |
|-----------------------|--------------------|--------------------|
| Volts | 36V(40V) | 36V(40V) |
| Motor Type | Carbon Brush Motor | Carbon Brush Motor |
| Battery Type | Samsung 4.0Ah | Samsung 2.5Ah |
| Working Pressure(bar) | 25bar/40bar | 25bar/40bar |
| Max.Pressure(bar) | 60bar | 60bar |
| Flow(L/min) | 2.0/2.8(L/min) | 2.0/2.8(L/min) |
| Dimension(cm) | 41X36X60cm | 41X36X60cm |
| Running Time | 35mins/20mins | 18mins/10mins |
| Charging Time | 2.5h | 1.2h |







Li-ion Pressure Washer NEW BLUH

Feature:

18V lithium battery Water suction Convenient use in any place Built-in battery subnerged pump

Standard Accessories:

Spray gun with normal nozzle, 3m high pressure hose, water in-let connector, detergent bottle, nozzle cleaning pin with the instruction manual, 18V battery with quick charger.

Optional Accessories:

Fix brush, angle nozzle, turbo nozzle, patio cleaner, extension pressure hose, water-inlet hose, tap connector, quick connector, pipe cleaning hose, sand-blaster hose, transparent water-inlet filter.





| Model | BLUH |
|--------------------------------|-----------------|
| Volt | 18V |
| Motor Type | Brushless motor |
| Battery | 2.0Ah |
| Working Pressure(bar) | 25bar |
| Max.Pressure(bar) | 38bar |
| Flow(L/min) | 2.5L/min |
| Machine Dimension(cm) | 23x15.5x12cm |
| High/Low Pressure Running Time | 14min/55min |



Feature:

18V lithium battery Water sucction Convenient use in any place

Standard Accessories:

Spray gun with normal nozzle, 3m high pressure hose, water in-let connector, detergent bottle, nozzle cleaning pin with the instruction manual, 18V battery with quick charger.



Optional Accessories:

Fix brush, angle nozzle, turbo nozzle, patio cleaner, extension pressure hose, water-inlet hose, tap connector, quick connector, pipe cleaning hose, sand-blaster hose, transparent water-inlet filter.

| Model | L2(Li-ion) | L2(Vehicle) |
|-----------------------|--------------------|--------------------|
| Volts | 18V | 12V |
| Motor Type | Carbon Brush Motor | Carbon Brush Motor |
| Battery Type | 5.0Ah | / |
| Working Pressure(bar) | 20bar/30bar | 30bar |
| Max.Pressure(bar) | 45bar | 50bar |
| Flow(L/min) | 2.2/2.8(L/min) | 3(L/min) |
| Dimension(cm) | 41X28X42cm | 41X28X42cm |
| Running Time | 14mins/22mins | / |
| Charging Time | 3h | / |















Quick connect function for easy assembling; Total stop system; Built-in thermal protector; Accessory storage; Detergent; Omni-directional wheel;

Standard Accessories:

Spray gun with normal nozzle, 5m/8m high pressure hose, 5m power cable with plug, water in-let connector, detergent 빌 bottle, nozzle cleaning pin with the instruction manual.



Optional Accessories:

Fix brush, angle nozzle, turbo nozzle, patio cleaner, extension pressure hose, water-inlet hose, tap connector, quick connector, pipe cleaning hose, sand-blaster hose, transparent water-inlet filter.

| Model | BCLV-90 | BCLV-110 |
|-----------------------|--------------|-----------------|
| Volt/Freq(V/Hz) | 100-127V,22 | 20-240V~50/60Hz |
| Motor Type | Carbon | brush motor |
| Power(W) | 1800w | 2200w |
| Working Pressure(bar) | 90bar | 110bar |
| Max.Pressure(bar) | 135bar | 165bar |
| Flow(L/min) | 5.5L/min | 5.8L/min |
| Dimension(cm) | 35X31X49.5cm | 35X32.5X73.5cm |
| | 8.0/ | (7.5kgs(N) |
| G.W/N.W(kgs) | 9.0/ | /9.5kgs(H) |
| | 12.0/ | (12.5kgs(R) |





Ν

н

R



BIQH

Feature:

3 in 1 (Cart type, Wall-mounted type and Horizontal type); Induction motor; Quick connect function for easy assembling; Total stop system; Built-in thermal protector; Accessory storage; Detergent; Omni-directional wheel;

Standard Accessories:

Spray gun with normal nozzle, 5m high pressure hose, 5m power cable with plug, water in-let connector, detergent bottle, nozzle cleaning pin with the instruction manual.

Optional Accessories:

Fix brush, angle nozzle, turbo nozzle, patio cleaner, extension pressure hose, water-inlet hose, tap connector, quick connector, pipe cleaning hose, sand-blaster hose, transparent water-inlet filter.





| Model | BIQH-70 | BIQH-90 |
|------------------------|--------------|---------------|
| Volt/Freq.(V/Hz) | 110~127V,220 | -240V~50/60Hz |
| Motor Type | Inductio | n motor |
| Power (W) | 1100w | 1300w |
| Working Pressure (bar) | 70bar | 90bar |
| Max.Pressure (bar) | 105bar | 135bar |
| Flow (L/min) | 5.5L/min | 5.5L/min |
| Dimension (cm) | 40X37 | X70cm |

BIQP

BIRV

Feature:

Induction motor; Quick connect function for easy assembling; Double-sealing aluminium pump; Total stop system; Built-in thermal protector; Accessory storage;

Standard Accessories:

Metal gun with 2 color nozzles, 5m high pressure hose, detergent bottle, 5m PVC power cable.



Optional Accessories:

Fix brush, angle nozzle, turbo nozzle, patio cleaner, extension pressure hose, water-inlet hose, tap connector, quick connector, pipe cleaning hose, sand-blaster hose, transparent water-inlet filter.

| Model | BIRV-90 |
|------------------------|----------|
| Volt/Freq.(V/Hz) | |
| Motor Type | |
| Power (W) | 1300w |
| Working Pressure (bar) | 90bar |
| Max.Pressure (bar) | 135bar |
| Flow (L/min) | 5.5L/min |
| Dimension (cm) | |





Н



BIRV-110

110~127V,220-240V~50/60Hz Induction motor 1500w 110bar 165bar 5L/min 35X31X76.5cm



Water-cooled motor; Quick connect function for easy assembling; Double-sealing aluminium pump ; Total stop system; Built-in thermal protector; Accessory storage;

Standard Accessories:

Metal gun with 2 color nozzles, 8m high pressure hose, detergent bottle, 5m PVC power cable.



Optional Accessories:

Fix brush, angle nozzle, turbo nozzle, patio cleaner, extension pressure hose, water-inlet hose, tap connector, quick connector, pipe cleaning hose, sand-blaster hose, transparent water-inlet filter.





| Madal | DIDV 420 | | BIDV 470 |
|------------------------|------------------------------|----------|-----------------|
| Model | BIPV-130 | BIPV-150 | BIPV-170 |
| Volt/Freq.(V/Hz) | 100~127,220-240V~50/60Hz | | |
| Motor Type | Water-cooled Induction motor | | |
| Power (W) | 2100w | 2300w | 2500w |
| Working Pressure (bar) | 130bar | 150bar | 170bar |
| Max.Pressure (bar) | 195bar | 225bar | 225bar |
| Flow (L/min) | 5.4L/min | 5.1L/min | 4.8L/min |
| Dimension (cm) | 41.5X41.5X92.5cm | | |

BIOP

Feature:

Induction motor: Quick connect function for easy assembling; Double-sealing aluminium pump ; Total stop system; Built-in thermal protector; Accessory storage;

Standard Accessories:

Spray gun with normal nozzle, 3m/5m high pressure hose, detergent bottle, 5m PVC power cable.



Optional Accessories:

Fix brush, angle nozzle, turbo nozzle, patio cleaner, extension pressure hose, water-inlet hose, tap connector, quick connector, pipe cleaning hose, sand-blaster hose, transparent water-inlet filter.

| Model | BIOP-50 | BIOP-70 | BIOP-90 |
|------------------------|---------------------------|----------|----------|
| Volt/Freq.(V/Hz) | 100~127V,220-240V~50/60Hz | | |
| Motor Type | Induction motor | | |
| Power (W) | 600w | 1000w | 1350w |
| Working Pressure (bar) | 50bar | 70bar | 90bar |
| Max.Pressure (bar) | 75bar | 105bar | 135bar |
| Flow (L/min) | 3.3L/min | 4.4L/min | 5.8L/min |
| Dimension (cm) | 44.5X21.5X42cm | | |







BCO

Feature:

Quick connect function for easy assembling; Double-sealing aluminium pump; Total stop system; Built-in thermal protector; Accessory storage.

Standard Accessories:

Spray gun with normal nozzle, 3m/5m high pressure hose, 5m power cable with plug, water in-let connector, detergent bottle, nozzle cleaning pin with the instruction manual.



Optional Accessories:

Fix brush, angle nozzle, turbo nozzle, patio cleaner, extension pressure hose, water-inlet hose, tap connector, quick connector, pipe cleaning hose, sand-blaster hose, transparent water-inlet filter.



| Model | BCO-55 | BCO-70 | BCO-90 |
|--------------------------------|---------------------------|-------------------|---------------------|
| Volt/Freq.(V/Hz) | 100-127V,220-240V~50/60Hz | | |
| Motor Type | Carbon brush motor | | |
| Power (W) | 1300w | 1500w | 1700w |
| Working Pressure (bar) | 55bar | 70bar | 90bar |
| Max.Pressure (bar) | 82bar | 105bar | 135bar |
| Flow(L/min) | 5L/min | 5.5L/min | 5.5L/min |
| Dimension (cm) | 30X28.5X52.4cm(N) | 34X28.9X52.4cm(T) | 34.2X33.5X52.3cm(H) |
| | 5/4.5kgs(N) | 5.5/5kgs(N) | 6/5.5kgs(N) |
| G.W/N.W.(kgs) | 6/5.5kgs(T) | 6.5/6kgs(T) | 7/6.5kgs(T) |
| | 6.5/6kgs(H) | 7/6.5kgs(H) | 7.5/7kgs(H) |
| Loading Quantity(20'/40'/40HQ) | 570/1210/1520(N) | 540/1150/1350(T) | 400/850/1020(H) |

BCN / BIN

Feature:

Quick connect function for easy assembling; Double-sealing aluminium pump; Total stop system; Built-in thermal protector; Accessory storage; Built-in detergent.

Standard Accessories:

Spray gun with normal nozzle, detergent nozzle, 5m/8m high pressure hose, 5m power cable with plug, water in-let connector, nozzle cleaning pin with the instruction manual



Optional Accessories:

Fix brush, angle nozzle, turbo nozzle, patio cleaner, extension pressure hose, water-inlet hose, tap connector, quick connector, pipe cleaning hose, sand-blaster hose, transparent water-inlet filter.

| Model | BCN-90 | BCN-110 | BIN-90 | BIN-110 |
|--------------------------------|-------------------------------------|----------------|-----------------|-----------------|
| Volt/Freq.(V/Hz) | 100-127V,220 | -240V~50/60Hz | 100-127V,220 | -240V~50/60Hz |
| Motor Type | Carbon b | orush motor | Inductio | on motor |
| Power (W) | 1800w | 2200w | 1400w | 1600w |
| Working Pressure (bar) | 90bar | 110bar | 90bar | 110bar |
| Max.Pressure (bar) | 135bar | 165bar | 135bar | 165bar |
| Flow (L/min) | 5.5L/min | 5.5L/min | 5.0L/min | 5.0L/min |
| Dimension (cm) | 35.7X29X60.6cm(T) 36.8X35.2X57cm(H) | | | |
| | 7/6.5kgs(T) | 7.5/7kgs(T) | 14.5/13.5kgs(T) | 15.0/14.0kgs(T) |
| G.W/N.W.(kgs) | 7.5/7kgs(H) | 8/7.5kgs(H) | 15/14kgs(H) | 15.5/14.5kgs(H) |
| Loading Quantity(20'/40'/40HQ) | | 370/800/890(T) | 320/710/785(H) | |







Н

Т



BCM / BIM

Feature:

Quick connect function for easy assembling; Double-sealing aluminium pump ; Total stop system; Built-in thermal protector; Accessory storage; Built-in detergent.

Standard Accessories:

Spray gun with 2 color nozzles, 5m/8m high pressure hose, 5m power cable with plug, water in-let connector, nozzle cleaning pin with the instruction manual.



Optional Accessories:

Fix brush, angle nozzle, turbo nozzle, patio cleaner, extension pressure hose, water-inlet hose, tap connector, quick connector, pipe cleaning hose, sand-blaster hose, transparent water-inlet filter.



| Model | BCM-90 | BCM-110 | BIM-110 | BIM-130 |
|--------------------------------|----------------|----------------------|------------------------|-----------------|
| Volt/Freq.(V/Hz) | 100-127V,220-2 | 240V~50/60Hz | 100-127V,220-2 | 240V~50/60Hz |
| Motor Type | Carbon b | rush motor | Induction | n motor |
| Power (W) | 1800w | 2200w | 2000w | 2300w |
| Working Pressure (bar) | 90bar | 110bar | 110bar | 130bar |
| Max.Pressure (bar) | 135bar | 165bar | 165bar | 195bar |
| Flow (L/min) | 5.5L/min | 5.8L/min | 6.5L/min | 6.0L/min |
| Dimension (cm) | 37.5X36X | 66.8cm(T) 42.6X37. | 5X62.8cm(H) 37.5X36 | X92.2cm(R) |
| | 13/11.5kgs(T) | 13/11.5kgs(T) | 16.8/15.8kgs(T) | 17.5/16.5kgs(T) |
| G.W/N.W.(kgs) | 14/12.5kgs(H) | 14/12.5kgs(H) | 18.3/17.3kgs(H) | 19/18kgs(H) |
| - | 15/13.5kgs(R) | 15/13.5kgs(R) | 19.8/18.8kgs(R) | 20.5/19.5kgs(R) |
| Loading Quantity(20'/40'/40HQ) | 3 | IO/670/760(T) 260/57 | 0/620(H) 200/430/500(R | 2) |

BY01-HBE

Feature:

Quick connect function for easy assembling; Double-sealing aluminium pump; Total stop system; Built-in thermal protector; Accessory storage.

Standard Accessories:

Spray gun with normal nozzle, 3m/5m high pressure hose, 5m power cable with plug, water in-let connector, detergent bottle, nozzle cleaning pin with the instruction manual.



Optional Accessories:

Fix brush, angle nozzle, turbo nozzle, patio cleaner, extension pressure hose, water-inlet hose, tap connector, quick connector, pipe cleaning hose, sand-blaster hose, transparent water-inlet filter

| Model | BY01-HBE-55 | BY01-HBE-70 |
|--------------------------------|-------------|-------------------|
| Volt/Freq(V/Hz) | 100-127V | ,220-240V~50/60Hz |
| Motor Type | Carb | on brush motor |
| Power(W) | 1200w | 1500w |
| Working Pressure(bar) | 55bar | |
| Max.Pressure(bar) | 82bar | 105bar |
| Flow(L/min) | 4.5L/min | |
| Dimension(cm) | 4 | 3X27X29.5cm |
| G.W/N.W(kgs) | 6/5.5kgs | 6.5/6kgs |
| Loading Quantity(20′/40′/40HQ) | 82 | 20/1720/1935 |







BY01-VBJ

Feature:

Quick connect function for easy assembling; Double-sealing aluminium pump ; Total stop system; Built-in thermal protector; Accessory storage.

Standard Accessories:

Spray gun with normal nozzle, 3m/5m high pressure hose, 5m power cable with plug, water in-let connector, detergent bottle, nozzle cleaning pin with the instruction manual.



Optional Accessories:

Fix brush, angle nozzle, turbo nozzle, patio cleaner, extension pressure hose, water-inlet hose, tap connector, quick connector, pipe cleaning hose, sand-blaster hose, transparent water-inlet filter.





| Model | BY01-VBJ-55 | BY01-VBJ-70 | | |
|--------------------------------|--|---------------|--|--|
| Volt/Freq(V/Hz) | 100-127V,220 | -240V~50/60Hz | | |
| Motor Type | Carbon b | rush motor | | |
| Power(W) | 1200w | 1500w | | |
| Working Pressure(bar) | 55bar | 70bar | | |
| Max.Pressure(bar) | 82bar | 105bar | | |
| Flow(L/min) | 4.5L/min | 5.5L/min | | |
| Dimension(cm) | 25X21X47cm 27.5X21X48.5cm(W) 28X27.7X48.5cm(WT) | | | |
| G.W/N.W(kgs) | 6/5.5kgs | 6.5/6kgs | | |
| Loading Quantity(20′/40′/40HQ) | 1200/2520/2760 1000/2100/2480(W) 720/1520/1710(WT) | | | |

BY01-VBS

Feature:

Quick connect function for easy assembling; Double-sealing aluminium pump; Total stop system; Built-in thermal protector; Accessory storage.

Standard Accessories:

Spray gun with normal nozzle, 5m high pressure hose, 5m power cable with plug, water in-let connector, detergent bottle, nozzle cleaning pin with the instruction manual.

Optional Accessories:

Fix brush, angle nozzle, turbo nozzle, patio cleaner, extension pressure hose, water-inlet hose, tap connector, quick connector, pipe cleaning hose, sand-blaster hose, transparent water-inlet filter.

| Model | BY01-VBS-70 | BY01-VBS-90 |
|--------------------------------|--------------------------|---------------------------|
| Volt/Freq(V/Hz) | 100-127V,220- | 240V~50/60Hz |
| Motor Type | Carbon br | rush motor |
| Power(W) | 1500w | 1900w |
| Working Pressure(bar) | 70bar | 90bar |
| Max.Pressure(bar) | 105bar | 135bar |
| Flow(L/min) | 6L/min | 6.5L/min |
| Dimension(cm) | 31.5X28X59cm 31X30X64.5c | m(W/T) 33X29.7X89cm(WTR) |
| G.W/N.W(kgs) | 8/7.5kgs | 8.5/8kgs |
| Loading Quantity(20′/40′/40HQ) | 540/1180/1320 430/920/10 |)60(W/T) 290/635/800(WTR) |





WTR

WT

W



BY02-VBC/VBW

Feature:

Quick connect function for easy assembling; Double-sealing aluminium pump ; Total stop system; Built-in thermal protector; Accessory storage.

Standard Accessories:

Spray gun with normal nozzle, 3m/5m/8m high pressure hose, 5m power cable with plug, water in-let connector, detergent bottle, nozzle cleaning pin with the instruction manual.



Optional Accessories:

Fix brush, angle nozzle, turbo nozzle, patio cleaner, extension pressure hose, water-inlet hose, tap connector, quick connector, pipe cleaning hose, sand-blaster hose, transparent water-inlet filter.







| Model | VBW-55 | VBW-70 | VBC-90 | VBC-110 |
|--------------------------------|-----------------|----------------|---------------|--------------|
| Volt/Freq(V/Hz) | 100-127V,220-2- | 40V~50/60Hz | 100-127V,220- | 240V~50/60Hz |
| Motor Type | Carbon bru | ish motor | Carbon br | rush motor |
| Power(W) | 1200w | 1500w | 1800w | 2000w |
| Working Pressure(bar) | 55bar | 70bar | 90bar | 110bar |
| Max.Pressure(bar) | 82bar | 105bar | 135bar | 165bar |
| Flow(L/min) | 4.5L/min | 5.5L/min | 6L/min | 5.5L/min |
| Dimension(cm) | 27.3X25 | 27.3X25.3X47cm | | .5X60cm |
| G.W/N.W(kgs) | 5/4.5kgs | 6/5.5kgs | 8/7.5kgs | 8.5/8kgs |
| Loading Quantity(20′/40′/40HQ) | 895/188 | 30/2095 | 440/95 | 0/1210 |

BY02-VBA

Feature:

Quick connect function for easy assembling; Double-sealing aluminium pump ; Total stop system; Built-in thermal protector; Accessory storage.

Standard Accessories:

Spray gun with normal nozzle, 5m high pressure hose, 5m power cable with plug, water in-let connector, detergent bottle, nozzle cleaning pin with the instruction manual.



Optional Accessories:

Fix brush, angle nozzle, turbo nozzle, patio cleaner, extension pressure hose, water-inlet hose, tap connector, quick connector, pipe cleaning hose, sand-blaster hose, transparent water-inlet filter.

| Model | BY02-VBA-70 | BY02-VBA-90 |
|-------------------------------|----------------|---------------------|
| Volt/Freq(V/Hz) | 100-127V,2 | 220-240V~50/60Hz |
| Motor Type | Carbo | n brush motor |
| Power(W) | 1500w | 1700w |
| Working Pressure(bar) | 70bar | 90bar |
| Max.Pressure(bar) | 105bar | 135bar |
| low(L/min) | 5L/min | 5.5L/min |
| imension(cm) | 30X28.5X48.5cr | m 33X31X49.5cm(WT) |
| G.W/N.W(kgs) | 6/5.5kgs | 7/6.5kgs |
| oading Quantity(20′/40′/40HQ) | 660/1400/160 | 0 610/1330/1530(WT) |







WΤ

W



BY02-VBP

Feature:

Quick connect function for easy assembling; Total stop system; Built-in thermal protector; Accessory storage; Built-in detergent.

Standard Accessories:

Spray gun with normal nozzle,3m/5m/8m high pressure hose,5m power cable with plug, detergent nozzle,water in-let connector,nozzle cleaning pin with the instruction manual.



Optional Accessories:

Fix brush, angle nozzle, turbo nozzle, patio cleaner, extension pressure hose, water-inlet hose, tap connector, quick connector, pipe cleaning hose, sand-blaster hose, transparent water-inlet filter.





| Model | X-55 | X-70 | VBP-90 | VBP-110 |
|----------------------------------|--------------|----------------|----------------------|---------------------|
| Volt/Freq(V/Hz) | 100-127V,220 | 0-240V~50/60Hz | 100-127V,220- | 240V~50/60Hz |
| Motor Type | Carbon k | orush motor | Carbon bi | rush motor |
| Power(W) | 1200w | 1500w | 1800w | 2200w |
| Working Pressure(bar) | 55bar | 70bar | 90bar | 110bar |
| Max.Pressure(bar) | 80bar | 105bar | 135bar | 165bar |
| Flow(L/min) | 4.5L/min | 5.5L/min | 5.5L/min | 5.5L/min |
| Dimension(cm) | 28X26 | X49.5cm | 35X31X49.5cm(WT/WTH | 35X32.5X73.5cm(WTR) |
| G.W/N.W(kgs) | 6/5.5kgs | 6.5/6kgs | 9/8.5kgs | 9.5/9kgs |
| Loading Quantity(20' /40' /40HQ) | 700/1 | 500/1700 | 510/1110/1270(WT/WTH |) 315/690/790 (WTR) |

BY02-2IN1

Feature:

Quick connect function for easy assembling; Double-sealing aluminium pump; Total stop system; Built-in thermal protector; Accessory storage; High pressure wasser + vacuum cleaner.



Standard Accessories:

Spray gun with normal nozzle, detergent nozzle,5m high pressure hose,5m power cable with plug, water in-let connector, nozzle cleaning pin with the instruction manual.

Optional Accessories:

Fix brush, angle nozzle, turbo nozzle, patio cleaner, extension pressure hose, water-inlet hose, tap connector, quick connector, pipe cleaning hose, sand-blaster hose, transparent water-inlet filter.

| Model | |
|---|----------------------------------|
| Volt/Freq.(V/Hz) | |
| Motor Type | |
| Power (W) | |
| Working Pressure (bar) | |
| Max.Pressure (bar) | |
| Flow (L/min) | |
| Standard Accessories for pressure wa | isher: |
| Plastic gun HP G15,High Pressure hose | e 5m,PVC cable 5m |
| Wet-Dry Vacuum Cleaner | |
| Motor Type | |
| Power (W) | |
| Drum Capacity (L) | |
| Standard Accessories for vacuum cle | aner:3m power cable,1.2m hose,co |
| and reusable filter bag, with blow fund | ction |
| | |
| Dimension (cm) | |
| Dimension (cm) G.W/N.W. (kgs) | |



BY02-2IN1

100-127V,220-240V~50/60Hz

Carbon brush motor

2000w

100bar 150bar 6L/min

Carbon brush motor 700w

10L

ar nozzle, crevice tool, dust brush, washable

43.5X39.5X64.5cm 13/12.5kgs 235/510/560

HPI-K 1200

Feature:

Double-sealing aluminium pump; Total stop system; Built-in thermal protector; Accessory storage; Auto-suction; Air-Condition cleaning; Pressure adjustable.

Standard Accessories:

Spray gun , 5m high pressure hose, 5m power cable with plug, water in-let connector, detergent bottle, nozzle cleaning pin with the instruction manual.



Optional Accessories:

Fix brush, rotary brush, patio cleaner, water-inlet hose, tap connector, quick connector, pipe cleaning hose, sand-blaster hose, transparent water-inlet filter.



mann.

Pressure Adjustable

| Model | HPI-K 1200-70 | HPI-K 1200N-70 | HPI-K 1200-90 | HPI-K 1200N-90 |
|----------------------------------|----------------|----------------|----------------|----------------|
| Volt/Freq.(V/Hz) | 100-127V, 220 |)-240V~50/60Hz | 100-127,220-2 | 240V~50/60Hz |
| Motor Type | Inductio | on motor | Inductio | on motor |
| Power (W) | 950w | 950w | 1400w | 1400w |
| Working Pressure (bar) | 0-70bar | 0-70bar | 0-90bar | 0-90bar |
| Max.Pressure (bar) | 105bar | 105bar | 135bar | 135bar |
| Flow (L/min) | 5L/min | 5L/min | 5L/min | 5L/min |
| Dimension (cm) | 47.5X24.7X35cm | 43X27X31cm | 47.5X24.7X35cm | 43X27X31cm |
| G.W/N.W. (kgs) | 12.5/12kgs | 12.5/12kgs | 12.5/12kgs | 12.5/12kgs |
| Loading Quantity(20' /40' /40HQ) | 650/1400/1500 | 810/1680/1880 | 650/1400/1500 | 810/1680/1880 |

HPG 08L



Feature:

Cleaning high areas with high pressure; Detergent control built into the handle; Quick Connection for high pressure hose; Give you a reach of up to 6 metres.

Standard Accessories:

5m high pressure hose, detergent bottle, nozzle cleaning pin with the instruction manual, angle nozzle.

Optional Accessories:

Fix brush, turbo nozzle, patio cleaner, extension pressure hose.

| Model | Max.Pressure (bar) | Length (m) | Weight G/N(kg) | Product Size LxWxH(mm) | Giftbox Size LxWxH(mm) | Loading quantity 20'/40'/40'HQ |
|------------------|-----------------------|---------------|-------------------|---------------------------|---------------------------|-----------------------------------|
| MULTI CLEANER | 180 | 1.5-6 | 3/1.9 | 150x60x1550 | 30x8x20cm | -/2538/- |
| INJECTOR | 180 | / | / | / | / | / |
| TURBO NOZZLE | 180 | / | / | / | / | / |
| MULTI NOZZLE | 180 | / | / | / | / | / |
| 90° ANGLE NOZZLE | 180 | / | / | / | / | / |
| RUSH | 180 | / | / | / | / | / |





HPI 2000N

Feature:

Axial aluminium pump ; Built-in thermal protector; Accessory storage. Pressure adjuestable.

Standard Accessories:

Spray gun with 2 color nozzles, 5m high pressure hose, 5m power cable with plug, water in-let connector, built-in detergent bottle, nozzle cleaning pin with the instruction manual.



Optional Accessories:

Fix brush, rotary brush, patio cleaner, water-inlet hose, tap connector, quick connector, pipe cleaning hose, sand-blaster hose, transparent water-inlet filter.

| HPI 2000N |
|----------------------------|
| 100-127V, 220-240V~50/60Hz |
| Induction motor |
| 2000w |
| 0-120bar |
| 180bar |
| 5-10L/min |
| / |
| / |
| / |
| |

Pressure

Adjustable

HPI 3000



Feature:

Crank-shaft aluminium pump Accessory storage. Pressure adjustable.

Standard Accessories:

Spray gun with 2 color nozzles, 8m steel-braided hose, 5m power cable with plug, water in-let connector, detergent bottle, nozzle cleaning pin with the instruction manual.



Optional Accessories:

Fix brush, rotary brush, patio cleaner, water-inlet hose, tap connector, quick connector, pipe cleaning hose, sand-blaster hose, transparent water-inlet filter.

| Model | HPI 3000 |
|--------------------------------|--------------------------------|
| Volt/Freq.(V/Hz) | 100-127V,220-240V,380V~50/60Hz |
| Motor Type | Induction motor |
| Power (W) | 1450w |
| Working Pressure (bar) | 0-120bar |
| Max.Pressure (bar) | 330bar |
| Flow (L/min) | 10-24L/min |
| Dimension (cm) | / |
| G.W/N.W. (kgs) | / |
| Loading Quantity(20′/40′/40HQ) | |




BRUSH AND NOZZLE





GARDEN TOOL ACCESSORIES



BRUSH AND NOZZLE









REALM 30-31

GUN











HOSE













High Pressure Hose

/HPI 1000

















Sand Blaster Hose

Pipe Cleaning Hose Water Inlet Hose

Water Suction Hose

Extention Hose



浙江莱姆新能源科技有限公司 Zhejiang Realm New Energy Technology Co., LTD.

80V LITHIUM

40V and 80V Li-ion Battery Series

- 1. One battery pack is suitable for whole range of cordless garden tools
- 2. Cordless garden tools are powerful and lighter weight than the gasoline tools, making your day of yard work a lot easier.
- 3. Each cordless power tool is ideal choice for homeowners because of the eco-friendly and low noise.

